

Great Southern Community Legal Services

Disability Support Pension

<u>Before</u> proceeding with an application for a Disability Support Pension (DSP) there is some important information you should read through first which is included in this information package and summarised below:

DSP & ME – YOUR GUIDE TO THE DISABILITY SUPPORT PENSION

Created by the Disability Resources Centre, the *DSP* & *Me Guide* takes you step by step through what you need to know before applying for a DSP. It will help you to understand the requirements and have the best chance of making a successful application if you are eligible.

The DSP & Me Guide and other useful information and links can be found on the Disability Resources Centre website: <u>drc.org.au/resources/dsp-me/</u>.

The Disability Resources Centre is a disability-led advocacy and campaigning organisation in Victoria. As such the *DSP* & *Me Guide* contains the contact details for Victorian services, but because the DSP is a national pension, the *DSP* & *Me Guide* can be used by all Australians.

We have included a list of specific Western Australian services on page 3 of this information sheet.

DISABILITY SUPPORT PENSION FACTSHEET

Created by the Welfare Rights & Advocacy Service in Western Australia, the *Disability Support Pension Factsheet* provides a compact and detailed explanation of the DSP.

It contains more complex information about the DSP than the DSP & Me Guide and is an excellent overview for you and your doctor to revise after first reading through the DSP & Me Guide.

The *Disability Support Pension Factsheet* can be found on the Welfare Rights & Advocacy Service website: <u>wraswa.org.au/resources/</u>.

1800 60 60 60 www.gscls.com.au

Information is provided as general information only. Last Updated: 11/03/2024



MEDICAL REPORT TEMPLATE

Before submitting an application for a DSP, it is useful to ensure there is relevant medical evidence for a DSP claim or medical review, so it is a good idea to go through and complete a Medical Report with your treating doctor. Your treating doctor is the doctor responsible for giving medical evidence about your disability.

You and/or your treating doctor can find the template on our website: <u>www.gscls.com.au/info-sheets</u>. There is also a report template for other treating professionals who may be working with you.

More information about who your treating doctor is can be found in both the DSP & Me Guide and the Disability Support Pension Factsheet.

It is very important to have the support of your treating doctor when making an application for a DSP.

DISABILITY IMPACT STATEMENT

We have adapted the Mental Health Carers NSW NDIS Carer Statement Template to make a fit for purpose Disability Impact Statement Template in support of a DSP application.

A copy can be downloaded from our website: <u>www.gscls.com.au/info-sheets</u>.

SEEKING ASSISTANCE

Once you have read the above recommended information, discussed it with your treating doctor/professionals and obtained some supporting information from them, you may have some further questions before making your application.

Our Disability Advocacy service may be able to provide further information to assist you in making an application, however we are not able to do this in every instance.

Where we are not able to assist, we will attempt to connect you with another appropriate service.





WESTERN AUSTRALIAN DISABILITY SUPPORT & ADVOCACY SERVICES

The following services also have Disability Advocates who can assist with DSP related matters in Western Australia:

People with Disabilities WA Inc. 9420 7279 www.pwdwa.org Geographic Area: State-wide

Sussex Street Community Law Services 6253 9500 <u>www.sscls.asn.au</u> *Geographic Area:* Perth, Midwest and Goldfields Regions

Uniting WA 1300 663 298 <u>unitingwa.org.au</u> Geographic Area: Perth Metro Advocacy WA 9721 6444 advocacywa.org.au Geographic Area: Southwest

Kin Disability Advocacy Inc. 9388 7455 <u>kinadvocacy.org.au</u> *Geographic Area:* State-wide

Midlas 9250 2123 <u>www.midlas.org.au</u> **Geographic Area:** Northeast Metro Region of Perth

WESTERN AUSTRALIAN LEGAL SERVICES

The following services have Welfare Rights Advocates and Lawyers who can give advice about Centrelink Social Security payment decisions:

Sussex Street Community Law Services

6253 9500 <u>www.sscls.asn.au</u> **Geographic Area:** South of the Swan River down the eastern side of the Albany Highway towards Albany and across to the SA border.

Welfare Rights & Advocacy Service 9328 1751 www.wraswa.org.au Geographic Area: North of the Swan River to the top of the state and across to the SA/NT borders. **Fremantle Community Legal Centre** 9652 1501

www.fremantle.wa.gov.au/fclc Geographic Area: Fremantle Local Government Area and Southwest of the Kwinana Freeway and Albany Highway all the way to Albany.

1800 60 60 60

Information is provided as general information only. Last Updated: 11/03/2024 www.gscls.com.au



OTHER SUPPORT OPTIONS

If you have other queries or concerns about DSP related matters, the following may be of assistance:

I need money to live on while I apply for the DSP.

You can call the Disability, Sickness and Carers line at Centrelink. *Phone* 132 717

I need help finding identification documents.

The WA Registry of Births, Deaths and Marriages may provide copies of birth certificates and marriage certificates. **Phone** 1300 305 021 **Web** https://online-

rbdm.justice.wa.gov.au/

I want to see my Centrelink file.

You have a right to a copy of your Centrelink file. If there is something on your file you think is wrong, you can ask to have it changed. This is called Freedom of Information. You can find out more about this on their website. **Web**

www.servicesaustralia.gov.au/freedo m-information

I am having trouble with my money or bills.

The National Debt Helpline may link you to a financial counsellor in your local area. **Phone** 1800 007 007

English is my second language, where can I get help?

You can speak to Centrelink in languages other than English. **Phone** 131 202

I have hearing or speech impairment, where can I get help?

You can call the Centrelink TTY service. **Phone** 1800 810 586

I am worried about my mental health.

You can contact a number of services for support, including phone services. *Lifeline* 13 11 14 *Beyond Blue* 1300 22 4636



DSP&ME Your Guide to the Disability Support Pension



Disclaimer

The information in this guide is general. It is not intended to be relied upon as legal, medical or other professional advice. Care has been taken to give you the right information at time of printing however, as things change often, this information may not be correct when you read it.

Disability Resources Centre Inc. June 2019

CONTENTS

About DSP & Me	4
Helpful hints when using DSP & Me	5
What is Centrelink?	6
Steps to making a DSP claim	7
Things to know before you start	8
Step 1: Non-medical criteria – age and residency	10
Step 2: Medical Evidence	11
Information for my Treating Doctor	14
Medical Evidence – am I ready to make a DSP Claim?	15
Step 3: Program of Support	16
Program of Support – have I met the requirements?	17
Program of Support – am I ready to make a DSP Claim?	18
Step 4: Income and Assets	20
Step 5: DSP Claim Checklist	21
Step 6: How do I make a DSP claim?	22
Step 7: What happens now?	24
A note for people aged under 35	25
Key Terms List	26
Your Rights with Centrelink	
Your Rights with Disability Employment Services	32
Where Can I Get Help?	34

About DSP & Me

Who is DSP & Me for?

DSP & Me is for people with disabilities who think they may be eligible for a Disability Support Pension (DSP).

This guide takes you step by step through what you need to know before applying for a DSP so you understand the requirements and have the best chance of making a successful application if you are eligible.

You can use the DSP & Me Guide by yourself or with the help from someone else.

Who created the DSP & Me Guide?

Disability Resources Centre (DRC) is the organisation who developed this guide.

Our vision is an accessible society that values the contributions of people with disability across all areas of economic, social, cultural and civic life.

DRC have spoken with Victorians with disabilities who have an experience of applying for the DSP to create the DSP & Me Guide.

DSP & Me is available in Easy English version. To get a copy you can call the Disability Resources Centre on 9671 3000 or find it online at www.drc.org.au

Helpful hints when using DSP & Me

Key Terms

Words that are in **extra bold** are explained in the text boxes to the right of the page.

These words can have a different meaning when applying for a DSP than they usually have. There is a full list of key terms on pages 26-29.

Your Rights with Centrelink

You have rights when you engage with Centrelink. You can read more about your rights on pages 30-31.

Where Can I Get Help?

There is a list of organisations you can get help from when using the DSP & Me Guide. This list is on page 34.

Example

The word that is in extra bold will be explained here.

What is the DSP?

The Disability Support Pension (DSP), is a payment from the government for people with **continuing inability to work.**

You can use the DSP for everyday living costs like rent, bills, food or anything else you need or want.

What is Centrelink?

Centrelink is part of the Department of Human Services, an Australian Government department.

Even if you are not eligible for a DSP, you may be able to receive other payments from Centrelink.

Continuing inability to work

Disability or health issues that stop you working at least 15 hours a week.

Steps to making a DSP claim



Things to know before you start - Part 1

Applying for the DSP requires preparation and may take some time.

There are several steps you may need to take. This guide will assist you to understand each step as you go.

There is a lot of information in this guide.

To help you go through this guide:

- 1. Read one section at a time or in parts as you can manage.
- 2. Take breaks if you need to.
- 3. Read it with a friend or family member.
- 4. Use the 'Steps to the making a DSP Claim' on page 7 to see:
- How far you have come,
- How many steps there are to go before you are ready to apply for a DSP.

This guide will not guarantee that you will get a DSP.

This guide will:

- tell you about eligibility requirements,
- show you how to prepare to make a claim, and
- show where you can get help if you need it.



Things to know before you start - Part 2

Your claim may be rejected if you do not have the right medical evidence.

This guide gives information on how to prepare for an appointment with your doctor. There is also a page you can show your doctor that explains the evidence you need and where they can find out more information. This is important because reports provided by medical professionals are used by Centrelink to determine if you have a continuing inability to work.

You may be eligible for the DSP immediately if you have a Manifest Impairment.

You may be required to complete a Program of Support.

This guide will give some information on what a Program of Support is and if you need to complete this before applying for DSP.

You may not be eligible for a DSP or Centrelink may not accept your claim.

The eligibility requirements are very strict.

Some people have had to apply several times before receiving a DSP. If you disagree with a decision you can lodge an appeal. See page 24.

There may be other payments and services from Centrelink for you to have income support and help in finding a job.

Manifest Impairment

You may have a manifest impairment if you:

- have an IQ under 70,
- have category 4 HIV/AIDS,
- have a terminal illness,
- have permanent blindness, or
- need nursing home level care.



Step () Non-medical criteria: age and residency



1A. Age

The DSP is for people who are aged between 16 and 65 when they apply.

If you are not yet 16 you can prepare for your DSP application so that you can apply when you turn 16.

1B. Residency

You need to be an Australian Citizen or have been a permanent resident of Australia for ten years. You need to have lived in Australia for at least five years in a row.

If you received your disability in Australia, you may have a **Qualifying Residency Exemption.**

If you do not meet these criteria there may be other income support available for you.



Visit a Centrelink Office



Call the Disability, Sickness and Carers line at Centrelink on 132 717

Go to **www.humanservices.gov.au** and type in 'payment and services finder' in the search bar.

on-

Qualifying Residency Exemption

You qualify if you have

- been a resident of Australia for less than 10 years, and
- you gained continuing inability to work while in Australia, or
- you were under 16 when you became a resident and had continuing inability to work due to your disability at that time.



Step 2 Medical Evidence

Centrelink need to know how your disability or health issue affects your ability to work.

Your treating doctor may be able to help you.

Centrelink usually requires reports from treating doctors who are specialists.

For example, if you experience severe depression, your specialist may be a Psychiatrist.

You may also need information from other health professionals such as a:

- Clinical Psychologist
- Occupational Therapist
- Speech Pathologist
- Physiotherapist

2A. Identify which treating doctor knows your disability or health issue best.

Your family doctor may be able to help you know who this is and give you a referral. If your doctor is not sure you can show them page 14 of this booklet 'Information for your Treating Doctor.' This page gives more information on how they can help you.

If you have more than one disability or health issue you may need to see and obtain reports from more than one doctor.





Treating Doctor

The doctor who is responsible to give medical evidence about your disability.

Step 2 Medical Evidence

2B. Make an appointment.

When you make an appointment with your treating doctor let them know that:

- You are applying for the DSP.
- You will be asking them for medical evidence for your claim.

This will help your doctor to allow enough time for your appointment and know why you are seeing them.

There may be a long waiting list for some treating doctors.

2C. Prepare for your appointment.

It is helpful to think about what you want to say. You can ask a friend, family member or someone that your trust to help you do this.

- Make a list of the disabilities or health issues you have.
- List what happens and how you feel when you do go to work or have tried to work.

Your doctor may not see you day-to-day so be clear about how your disabilities or health issues affect you.

2D. At your appointment.

It is a good idea to bring a friend, family member or someone your trust with you to your appointment. They can support you to speak up for yourself and remember to ask for what you need. You can also bring this guide to help you.



Step 2 Medical Evidence

Explain to your doctor that you think you need a DSP and would like a letter to support your claim.

The letter should describe what your disability or health issue is. It should clearly say if it is:

- diagnosed
- stabilised
- reasonably treated and
- if it prevents you working 15 hours a week

Ask your doctor to describe how this affects your ability to work.

Centrelink have a measure for doctors to use when writing a letter for a DSP claim. These are called **Impairment Tables**. Ask your doctor to include your **functional capacity** score from the relevant impairment tables.

If your doctor is not sure about these tables, you can show them page 14 of this booklet 'Information for your Treating Doctor' that gives more information on how they can help you.

If your doctor thinks you need a report from a different treating doctor, ask them to give you a referral to the right one.

The **Impairment Tables** say which type of doctor or health professional Centrelink want to receive a report from for your type of disability.

13

Diagnosed

Medical information from your doctor explaining what your disability or health issue is.

Stabilised

When your disability or health issue will not improve with reasonable treatment.

Reasonably Treated

Treatment is something to manage or improve your functional capacity like medication or therapy.

Treatment is reasonable when it:

- is not too far away
- can make a big change to your functional capacity
- has a high chance of working
- is not too costly
 - is safe

Impairment Tables

The document Centrelink use to decide your **functional capacity.** There are lists for 15 different functions of the body that give points relating to different types of impairments.

Functional Capacity

What you can do, could do and can't do with your disability.

Step 2 Information for my Treating Doctor

I have identified you as an appropriately qualified medical practitioner to give evidence for my Disability Support Pension (DSP) claim.

I may be eligible for income support that could make a big difference to my everyday life.

To be considered for a DSP I require a Medical Report to provide the following information on my disability or illness:

- Diagnosis
- Treatment
- If or how much it has stabilised
- If I am prevented from working 15 hours a week for the next 2 years.

Please refer to the Impairment Tables that measure the level of functional impact of my disability or illness. These may be represented by one or more of the Impairment Tables. These can be found at www.dss.gov.au/sites/default/files/documents/05_2012/dsp_impairment_final_tables.pdf

I may be medically eligible for a DSP immediately if I score 20 points or more on one impairment table. If I have 20 points but they are across two or more tables, I may have to satisfy additional requirements related to finding work before being eligible for the DSP.

A person may be eligible for the DSP immediately if they have an IQ less than 70, terminal illness, permanent blindness, category 4 HIV/AIDS or need nursing home level care.

For more information:

Social Security Rights Victoria (SSRV) have produced a DSP toolkit for professionals which can be found on their website **www.ssrv.org.au**. If you have any further questions you can call the SSRV Workers Help Line on **(03) 9481 0655** for free advice.



Step 2 Am I ready to make a DSP Claim?

You are ready to make a DSP claim if the letter/s from your treating doctor/s says:

- You have a manifest impairment, OR
- You cannot work more than 15 hours a week and score 20 points or more in one Impairment Table.

 \rightarrow Go to Step 4 'Income and Assets' on page 20.

You are not ready to make a DSP claim if the letter/s from your treating doctor/s says:

- You have 20 points but they are across two or more impairment tables.
 - → Go to Step 3 'Program of Support?' on page 16.

If you have less than 20 points on the Impairment Tables you are not eligible for the DSP

Note: If your disability or health issue worsens you can ask your treating doctor for a new assessment.

If you do not meet these criteria there may be other income support available for you.

Visit a Centrelink Office

c	_	_	=	5
Iſ				
Ш				

Call the Disability, Sickness and Carers line at Centrelink on 132 717

Go to www.humanservices.gov.au and type in 'payment and services finder' in the search bar.

Manifest Impairment

You may have a manifest impairment if you:

- have an IQ under 70.
- have category 4 HIV/AIDS,
- have a terminal illness.
- have permanent blindness, or
- need nursing home level care.

Impairment Tables

The document Centrelink use to decide your functional capacity. There are lists for 15 different functions of the body that give points relating to different types of impairments.



Step 3 Program of Support

If you do not score 20 points or more in one Impairment Table, you may need to complete a Program of Support (PoS) before receiving a DSP.

A PoS is a plan with a **Disability Employment Service** to

- » get you ready for work, or
- » train you for work, or
- » find you work, or
- » help you get work, or
- » help you keep working.

To be considered a PoS, the plan should

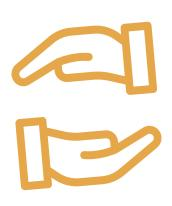
- » be agreed to by you and the Disability Employment Service
- » be for at least 18 months over a three year period
- » include supports you may need for your disability
- » consider any other personal circumstances you may have.

If you are having trouble with your plan:

- » tell your Disability Employment Service why
- » ask them to write a new plan with you.

You can read more about your rights with a Disability Employment Service on page 32.





Disability Employment Service

An employment service registered with Centrelink to help you find or get ready for work. Centrelink may also call these Job Access Providers.

Step 3 Have I met the requirements?

There are two ways to show you have met PoS requirements:

You can show Active Participation and:

 You finished the program over 18 months however your **Disability Employment Service** thinks you will not gain and keep work for 15 hours a week or more.

Or

2. Your Disability Employment Service has stopped the program because you cannot finish it due to your disability or health condition.

If you think you have met the Program of Support requirements, ask your Disability Employment Service to complete a 'Participation in a Program of Support' form (SA437) that says:

- When you started.
- What your plan included.
- What parts showed your **Active Participation**.
- When you finished.
- Why you finished.
- What help or equipment you used.

This form (SA437) is available from a Centrelink office.

17

Active Participation

You have done what was agreed in your plan. Your plan was finished in at least 18 months over a three year period before applying for the DSP.

Note: you may take time off because of your disabilities. This time will not count in completing a PoS. It can be used as evidence that you cannot keep doing the PoS or you need less or different activities in your plan.

Step 3 Am I ready to make a DSP Claim?

You **are ready** to make a DSP claim if you have completed the PoS requirements and have a letter from your Disability Employment Service.

→ Go to Step 4 'Income and Assets' on page 20.

You **are not ready** to make a DSP claim if you have not finished a PoS or your Disability Employment Service has stopped your PoS for medical reasons.

If you have not fulfilled PoS requirements yet you can:

- Ask your Disability Employment Service for an **Employment Services Assessment.**
- Ask your Disability Employment Service for a new plan based on your employment services assessment.
- Find a different Disability Employment Service if there is a provider who can provide a PoS that meets the requirements.

Employment Services Assessment

A test by Centrelink so you can be referred to a Disability Employment Service.

They will look at:

- your disability
- your work history
- what work you can do now
- what work you could be trained for
- other issues that may affect you when trying to find work



Step ③ What if my Program of Support shows I can work 15 hours a week?

If you have completed a PoS and your Disability Employment Service thinks you can work 15 hours a week or more, you are not be eligible for a DSP.

There may be other payments you can receive.



Visit a Centrelink Office

Call the Disability, Sickness and Carers line at Centrelink on 132 717

Go to **www.humanservices.gov.au** and type in 'payment and services finder' in the search bar.

You can reapply for a DSP if your condition worsens and you have new medical evidence.



Step **4** Income and Assets

Centrelink will need to know the **income** and **assets** you have to decide your rate of payment.

If you live with someone who is a partner or family member it may affect the rate you are paid.

If you do not receive a Centrelink payment right now, or your information has changed since you gave it, you need to complete a Centrelink Income and Assets Form.

There are two ways you can complete this form.

- 1. Update your income and assets on **myGov**.
- Access the form online at www.humanservices. gov.au/individuals/forms/sa369 or ask for the form at a Centrelink office.



Income

Money you receive from:

- Work
- Compensation
- Inheritance
- Money from investments, e.g. shares

Assets

Items you own that are worth money. This could include a car or household valuables.

myGov

The online government system in which you can claim and manage government payments such as the DSP. You can set up a myGov account by visiting www.my.gov.au



Step 5 DSP Claim Checklist

You are almost ready to make a DSP Claim. Before you do, make sure you have copies of these documents:

- Residency Visa (if you are not an Australian citizen)
- □ Identification documents
- Medical evidence (letter from your doctor)
- □ Consent to disclose medical information form
- Program of Support evidence (Participation in a Program of Support form)
- Income and Assets form or you have updated your income and assets on myGov

What are identification documents?

You will need to show Centrelink documents that confirm your identity. This includes documents like your birth certificate, drivers licence or bank card.

If you have not given Centrelink your identification documents before, you will need to do this when claiming a DSP.

For a full list of what Centrelink will accept, go to www.humanservices.gov.au/individuals/enablers/ confirm-your-identity



Consent to Disclose Medical Information Form

A form you sign that allows your doctor to provide Centrelink details about your disability or medical condition if Centrelink ask them.

You can get this form from a Centrelink office or visiting www.humanservices. gov.au/individuals/ forms/sa472



Step 6 How do I make a DSP claim?

There are two ways you can make a Centrelink DSP claim:

- 1. Online through the **myGov** website.
 - → Go to 'Making a claim online' on page 23.
- 2. Paper form to be handed in to a Centrelink office.
 - \rightarrow Go to 'Making a claim with paper form' on page 23.

Remember: you can ask a **nominee** to assist you to make the application.



myGov

The online government system in which you can claim and manage government payments such as the DSP. You can set up a myGov account by visiting www.my.gov.au

Nominee

Somebody who can manage your Centrelink business on your behalf.

You will need to complete an 'Authorising a person or organisation to enquire or act on your behalf' form from a Centrelink office or go to www.centrelink. gov.au and type SS313 in the search



Step 6 Making a claim online

- 1. Login in to your **myGov** account and click on the 'Centrelink' box. (You can add this by selecting 'Link another service')
- 2. Then click on 'make a claim'.
- 3. Find 'Disabled, ill or injured' in the list of claims and select by clicking on 'get started'.
- 4. You can now complete the DSP claim online.

You will be able to upload the documents in the checklist on page 21 directly into myGov.

To create your myGov account, go to www.my.gov.au

Making a claim with paper form

You can obtain a paper DSP claim form by visiting a Centrelink office or online at www.humanservices.gov.au/individuals/forms/sa466

Complete all the questions on the form and hand in at a Centrelink branch along with the **documents listed on the checklist on page 21**.

Ask Centrelink to stamp and date your application. It is a good idea to ask for a copy of your stamped application form to take with you. This could be important if you need to contact Centrelink again about your application.



Step 7 What happens now?

Centrelink will contact you if they need more information or assessments.

For example, you may need to attend a **job capacity assessment** or a **disability medical assessment**.


Should you be asked to attend an assessment you can bring someone to support you. You can also bring any new medical evidence.

What to do if you disagree with a Centrelink decision.

You have a right to appeal against a Centrelink decision if you do not agree with a decision that is made about you.

You may ask Centrelink to review it first. This is called an Authorised Review Officer (ARO) review. If you still think Centrelink is wrong, you may appeal to the Administrative Appeals Tribunal (AAT).

If you appeal within 13 weeks of the decision and your appeal is successful, you can receive back pay from the time you claimed the DSP.



Job Capacity Assessment (JCA)

Is made by Centrelink after you have made a DSP claim.

A JCA will look at:

- your medical evidence
- how your disability affects your ability to work
- what supports are available that could improve your functional capacity.

Disability Medical Assessment

An assessment by an independent government doctor to look at your medical evidence. You will be

- contacted by text or mail when an appointment is made
- asked about how your disability affects you.

The doctor will write a report for Centrelink about how your disability affects your ability to work.

Centrelink will use this medical information in their decision on your DSP application.

A note for people aged under 35

If you are under 35 when you are granted a DSP and are assessed as able to work between 8 and 15 hours a week, you may have ongoing participation requirements until you turn 35.

This is similar to a Program of Support and there are other options if you have a mental illness (e.g. counselling). Exemptions can be made under some circumstances.

If your disability or health condition gets worse and you feel you can no longer work 8 hours, you may ask for an **Employment Services Assessment.**

For more information visit https://www.humanservices.gov.au/individuals/ enablers/participation-requirements-dsp/29341

Employment Services Assessment

A test requested by Centrelink so you can be referred to a Disability Employment Service.

They will look at:

- your disability
- your work history
- what work you can do now
- what work you could be trained for
- other issues that may affect you when trying to find work

Key Terms List - Part 1

What is the DSP?

Continuing Inability to Work

Disability or health issues that that stops you working 15 hours a week.

Non-Medical Criteria

Qualifying Residency Exemption

You qualify for a residency exemption if you have;

- been a resident of Australia for less than 10 years, and
- you gained continuing inability to work while in Australia, or
- you were under 16 when you became a resident and had continuing inability to work due to your disability at this time.

Medical Evidence

Treating Doctor

The doctor who is responsible to give medical evidence about your disability.

Diagnosis

Medical information from your doctor explaining what your disability or health issue is.

Stabilised

When your disability or health issue will not improve with reasonable treatment.

Reasonably Treated

Treatment is something to manage or improve your functional capacity like medication or therapy.

Treatment is reasonable when it:

- is not too far away
- can make a big change to your functional capacity

- has a high chance of working
- is not too costly
- is safe

Impairment Tables

The document Centrelink use to decide your functional capacity.

There are lists for 15 different functions of the body that give points relating to different types of impairments.

You can find the tables online at the Department of Social Services Website www.dss.gov.au. Type in 'Impairment Tables' in the search bar in the top right hand corner.

Functional Capacity

What you can do, could do and can't do with your disability.

Functional Capacity Example:

- You have a disability that affects your legs.
- You can walk short distances; like to the curb outside your house.
- You cannot walk longer distances; like to the local shops.
- You could walk longer distances if you have surgery.
- The level of walking you can do after surgery is your functional capacity.

Functional capacity is assessed with any aids you use, such as a walking frame.

Manifest Impairment

A disability that gives you instant eligibility for a DSP. You have a manifest impairment when you:

- have an IQ under 70,
- have category 4 HIV/AIDS,
- have 2 years or less to live,
- have permanent blindness, or
- need nursing home level care.

Key Terms List - Part 2

Program of Support

Disability Employment Service

An employment service registered with Centrelink to help you find or get ready for work. Centrelink may also call this a Job Access Provider.

Active Participation

You have done what was agreed in your job plan. Your plan was finished over an 18-month period in the last 3 years before claiming the DSP.

Periods where you did not actively participate for any reason are not included in the 18 months. For example, if you were sick for 2 months, these 2 months are not counted in the 18 month Program of Support period.

Employment Services Assessment

A test by Centrelink so you can be referred to a Disability Employment Service.

The assessment will cover:

- your disability
- your work history
- what work you can do now
- what work you could be trained for
- other issues that may affect you when trying to find work

Income and Assets

<u>Income</u>

Money you receive from:

- Work
- Compensation
- Inheritance
- Money from investments

<u>Assets</u>

Items you own that are worth money. This could include a house, car or household valuables.

<u>myGov</u>

The online government system in which you can claim and manage government payments such as the DSP. You can set up a myGov account by visiting www.my.gov.au

Disability Support Pension Claim Checklist

Consent to Disclose Medical Information Form

A form you sign that allows your doctor to tell Centrelink details about your disability or medical condition if Centrelink ask them.

You can get this form from a Centrelink office or visiting **www.humanservices.gov.au**. Type in SA472 in the search bar at the top of the page.

<u>Nominee</u>

Somebody who handles some or all of you Centrelink business on your behalf. This can be a friend, family member or someone your trust who agrees to it.

To get the form, visit a Centrelink office or go to **www.humanservices.gov.au** and type in SS313 in the search bar.

Your Rights with Centrelink

When you receive Centrelink benefits you have the right to;

- get the right amount and type of benefit,
- have Centrelink decide your payments by the right law,
- ask Centrelink to show you that any decision made can be supported by the law,
- privacy. Centrelink cannot give information to other people without your permission.

You also have a right to:

See or change your Centrelink file

You have a right to a copy of your Centrelink file. If there is something on your file you think is wrong, you can ask to have it changed.

This is called Freedom of Information. You can find out more about this at https://www.humanservices.gov.au/sites/default/files/documents/si031-1309en.pdf

Receive notice of decisions

If Centrelink make a decision that affects you, you have the right to receive a letter that shows;

- the reasons for the decision,
- what the law says about the decision, and
- the evidence used to make it.

Centrelink must give this information within 28 days of your written request.

Centrelink Interviews

If you go to an interview you can ask questions to be put in writing so you can reply in writing. You have 7 to 14 days to respond.

You can also have a support person come with you to the interview.

Independent Advice

You have the right to seek independent advice about any Centrelink matter.

Advocacy

If you have an advocate, Centrelink must allow them to attend your interviews and appointments if you want them to.

Making a statement

You have the right to refuse to make a statement to Centrelink. If Centrelink asks you for information, they must give you this request in writing. You can answer in writing. You are allowed at least 7 days to give your answer.

Complaints

You have a right to make a complaint about the services provided by Centrelink. When you make a complaint describe what happened, when it happened and how you want it resolved. Centrelink should respond to your complaint within 10 days.

Reference Numbers

Reference numbers are helpful when making complaints and appeals. When you speak with staff at Centrelink you can ask for the reference number to keep a record of your activity.

Appeals

You have a right to appeal against a Centrelink decision, if you do not agree with a decision made about you.

You may ask Centrelink to review it first. This is called an Authorised Review Officer (ARO) review. If you still think Centrelink is wrong, you may appeal to the Administrative Appeals Tribunal (AAT).

If you appeal within 13 weeks of the decision and your appeal is successful, you can receive back pay from the time you claimed the DSP.

You can make a new application for a DSP while you appeal an old one.

Your Rights with Disability Employment Services

When you are registered with a Disability Employment Service, your Disability Employment Service must:

- Find available local jobs.
- Let you know about suitable jobs and help you apply.
- Provide you with information about job opportunities.
- Explain your rights and what you must do by Law.
- Help you to write a resume.
- Explain all the services they can provide to you.
- Look at your strengths and any issues that you may have relating to finding a job.

If you think a Disability Employment Service or Job Access Provider is not treating you fairly you can contact the Australian Unemployed Workers Union for advice.

AUWU Advocacy Hotline: 1800 289 848



Where Can I Get Help?

Disability Advocates who can help with the DSP in Victoria.

Disability Resources Centre 9671 3000 advocacy@drc.org.au

Action on Disability in Ethnic Communities 9480 7000 info@adec.org.au

Association for Children with a Disability 9880 7000 or 1800 654 013

mail@acd.org.au

Barwon Disability Resource Council 5221 8011 info@bdrc.org.au

Communication Rights Australia (CRA) 9555 8552 info@communicationrights.org.au

Colac Otway Region Advocacy Service 5232 1009 info@coras.com.au

Deaf Victoria SMS 0431 476 721 info@deafvictoria.org.au

Disability Justice Australia 9474 0077 info@dja.org.au Disability Discrimination Legal Service 9654 8644 info@ddls.org.au

Gippsland Disability Advocacy 5175 0444 administration@gdai.org.au

Grampians Disability Advocacy 1800 552 272 admin@grampiansadvocacy.org.au

Leadership Plus 9489 2999 admin@leadershipplus.com

Melbourne East Disability Advocacy 9877 7990 office@meda.org.au

South West Advocacy 5561 4584 admin@swadvocacy.com.au

Villamanta Disability Rights Legal Service 5227 3338 legal@villamanta.org.au

Youth Disability Advocacy Service 0467 763 155 ydas@yacvic.org.au I need legal advice because I disagree with a Centrelink decision about by Social Security payments. Social Security Rights Victoria (SSRV) Phone 9481 0355 or 1800 094 164 Monday & Wednesday, 9:30am - 12:30pm

I need money to live on while I apply for the DSP. You can call the Disability, Sickness and Carers line at Centrelink **132 717**

English is my second language, where can I get help? You can speak to Centrelink in languages other than English. Phone 131 202

I have hearing or speech impairment, where can I get help? You can call the Centrelink TTY service. Phone 1800 810 586

I need help finding identification documents.

Victorian Registry of Births, Deaths and Marriages may provide copies of birth certificates and marriage certificates. **Phone** 1300 369 367 **Web** www.bdm.vic.gov.au

I am having trouble with my money or bills

The National Debt Helpline may link you to a financial counsellor in your local area.

Phone 1800 007 007

I am worried about my mental health Lifeline 13 11 14 Beyond Blue 1300 22 4636



Acknowledgements

Over forty people with disabilities were consulted in the planning, design and testing of DSP & Me. Each person received an honorarium in appreciation for their time and expertise.

DSP & Me was produced by the Disability Resources Centre.

DSP & Me was funded by the Department of Health and Human Services - Disability Advocacy Sector Capacity Building Fund.







Disability Support Pension

If you have an ongoing physical, intellectual or psychiatric condition which stops you from working or reduces the amount of work you can do, you may be eligible for Disability Support Pension (DSP).

Who is eligible for Disability Support Pension?

To be eligible for Disability Support Pension you must be 16 or over and under Age Pension age and:

- meet the residence criteria; and
- the income and assets criteria; and
- have a permanent medical condition which impacts on your ability to work more than 15 hours per week; and
- score at least 20 points for the functional impact that your medical conditions have on you under the *Tables for the Assessment of Work-related Impairment for DSP* (Impairment Tables); and
- have a continuing inability to work; and
- have actively participated in a Program of Support (POS), unless exempt from this requirement.

A separate set of conditions applies for people who satisfy the criteria for "permanent blindness". For information about this contact Centrelink or your local Welfare Rights Centre whose contact details are at : <u>http://www.ejaustralia.org.au/legal-help-centrelink/</u>

What are the Residence Requirements for DSP?

You must have:

- been an Australian permanent resident at the time when the medical condition occurred and there was a functional impact on your ability to work or retrain (for people with severe congenital abnormalities this was at birth); or
- 10 years of qualifying residence in Australia if the condition occurred prior to you becoming an Australian permanent resident; or
- a Qualifying Residence Exemption (i.e. reside in Australia and are either a refugee or a former refugee); or
- been born outside Australia and be a dependent child of an Australian resident at the time when the continuing inability to work or permanent blindness occurred and have become an Australian resident while still a dependent child of an Australian resident.

If you were born overseas you may be eligible to receive DSP if you qualify under an International Agreement between Australia and an Agreement country.

What are Permanent Medical Conditions?

The medical conditions may be physical, psychological or intellectual. To be considered permanent the medical condition must also be diagnosed, reasonably treated and stabilised and unlikely to improve within the next 2 years.

In deciding whether a condition has been diagnosed, reasonably treated and stabilised, Centrelink will consider the following factors:

- the date of diagnosis and who made the diagnosis;
- the nature and effectiveness of past treatment;
- the expected outcome of current treatment;
- any plans for further treatment;
- whether past, current or future treatment can be considered reasonable; and
- whether further reasonable treatment is likely to result in significant functional improvement in the next 2 years.

Further information is contained in the *Guidelines to the Tables for the Assessment of Work-related Impairment for DSP* in the Guide to Social Security Law. These Guidelines can be found on the Department of Social Services website at: <u>3.6.3 Guidelines to the Tables for the Assessment of Work-related Impairment for DSP | Social Security Guide (dss.gov.au)</u>

What are the Impairment Tables?

The Impairment Tables are used to decide your impairment rating. They look at the functional impact your medical conditions have on your ability to do certain things. You need 20 impairment points or more in either one table or across a number of the tables.

If you have more than one medical condition, each condition is assessed separately under the appropriate table and awarded its own impairment rating. The total of all the points gives the overall impairment rating.

The Impairment Tables are contained in the Social Security (Tables for the Assessment of Workrelated Impairment for Disability Support Pension) Determination 2023 and can be downloaded from the Comlaw website at: Social Security (Tables for the Assessment of Work-related Impairment for Disability Support Pension) Determination 2023 (legislation.gov.au)

Changes to the Impairment Tables from April 1 2023

New DSP Impairment Tables were introduced on 1 April 2023. The new Impairment Tables include changes to the impairment rating for some conditions. The new Impairment Tables also change the assessment criteria for assessing a condition under the Tables.

The new Tables require that a condition be "diagnosed, reasonably treated and stabilised" to qualify for assessment under the Tables.

If you applied for DSP before 1 April 2023 and your claim has been rejected, you can contact Centrelink on 13 27 17 to ask which tables were used to assess your eligibility.

If the old Tables were used to assess your DSP application, you should consider submitting a new claim to test your eligibility under the new Tables. You can do this at the same time as you appeal against the rejection of your previous DSP claim.

What is a Continuing Inability to Work (CITW)?

The permanent medical conditions must have a functional impact on you that prevents you from:

- undertaking work for at least 15 hours per week; and
- being retrained for alternative work within the next two years.

"Work" means any type of work. It does not mean work in the type of job you previously did.

Even if your medical conditions may cause problems in a work situation, you could still be considered to be able to work 15 hours per week if reasonable adjustments could be made in a workplace e.g. modifications, aides etc. Employers cannot discriminate against a person with a disability.

What if you are currently studying?

If you have been participating in a mainstream training course for at least 15 hours per week and you intend to continue your course without modification, it is unlikely that you would be considered to have a continuing inability to work regardless of what your disability is and so you would not qualify for DSP.

If you are undertaking a modified course of study, the following factors will be considered in determining whether you have a continuing inability to work 15 hours per week:

- your study-load (including the number of contact hours to attend lectures, practicals and tutorials and the number of hours of private study);
- the method of study e.g. on-campus, via correspondence or on the internet;
- whether because of your disability you have been given extra time to complete your course or assignments;
- whether you have an aide or tutor because of your disability; and
- whether you could participate in alternative training activities if your current course of study is unlikely to enable you to work within the next 2 years.

Most academic institutions have a Disability or Equity Officer who may be able to provide you with information for Centrelink if you claim DSP.

What is a Program of Support (POS)?

A Program of Support (POS) means a program set up to assist you to prepare for job seeking, as well as finding and maintaining employment. To be eligible for DSP there is a requirement that you have:

- actively participated in a program of support for at least 18 months in the preceding 3 years;
- completed a program of support; or
- been with a program of support which had to be terminated because your medical conditions alone meant that continuing would not improve your capacity to work;
- been undertaking a program of support at the time of your claim for DSP but continuing it would not improve your chances of obtaining and maintaining employment.

If you have a 'severe impairment' you will not be required to have met the participation in a program of support criterion. You are considered to have a severe impairment if you have a rating of at least 20 points on a single impairment table.

If you have been registered as a jobseeker and trying to find work with the assistance of a Workforce Australia provider, Disability Employment Service (DES) provider or the Community Development Programme (CDP) for 18 months prior to your claim for DSP this may satisfy the POS requirement for DSP. Working in Australian Disability Enterprises is also considered to be participation in a POS.

Income and Asset Tests for DSP?

Even if you qualify for DSP you will only be able to be paid if you meet the Income and Asset Tests criteria. If you are receiving an income support payment like jobseeker payment then you will

already have had your income and assets checked. You will only need to update them if something has changed.

How to Claim Disability Support Pension?

First - lodge a Claim

You can claim online if you have a myGov account linked to Centrelink. If you don't have a myGov account or a Centrelink account you will need to set one up. If you are not able to claim online there is a claim form on the Services Australia website at: https://www.servicesaustralia.gov.au/individuals/forms/sa466

If you don't have a printer then you can either go into a Centrelink Office or ring the Disability Line

on 132 717. You will be required to lodge paperwork in support of the application and it is important to do that within the time frame specified. If you need more time contact Centrelink to ask for an extension of time to lodge the information/paperwork.

If you are not already receiving a payment from Centrelink you may be able to be paid Jobseeker Payment whilst you are awaiting the outcome of your DSP claim. Eligibility for Jobseeker Payment is subject to the relevant income and assets test. A jobseeker claim can be processed more quickly so you will have a payment while you wait.

What information will be needed for my DSP claim?

You will also have to provide Centrelink with medical evidence about all of your medical conditions and evidence that you have participated in a Program of Support.

You will be asked to complete a consent to disclose medical information form if Centrelink need to speak to your treating health professional. You do not have to complete this form but if you don't Centrelink may not have enough information to assess your claim.

The relevant forms can be downloaded from the Services Australia website at: https://www.servicesaustralia.gov.au/individuals/services/centrelink/disability-supportpension/how-claim

Medical Evidence

Centrelink has a Claim for Disability Support Pension Medical Evidence Checklist form (SA473) which explains the information which may be helpful for your claim. The checklist can be accessed at: https://www.servicesaustralia.gov.au/individuals/forms/sa473.

Another helpful form is the checklist for treating health professionals which can be accessed at: Claim for Disability Support Pension Medical Evidence Checklist for treating health professionals form (SA478) - Services Australia

At the start of each impairment table there is a list of what medical evidence can be relevant to that condition.

You should take a copy of the most relevant impairment tables relating to your condition to your doctor so they can look at the relevant evidence and give their an opinion about how many points they would award you in relation to your condition.

You can ask your nearest Welfare Rights centre to give you copies of the Impairment Tables if you can't access them (contact details at: http://www.ejaustralia.org.au/legal-help-centrelink/).

Evidence that you have participated in a Program of Support

Unless your treating health professionals think you will be assessed as having 20 points on one impairment table you will need to get information about your current and previous participation with a POS.

What is a Job Capacity Assessment (JCA)?

Centrelink will look at all of your evidence and you will usually be referred for a Job Capacity Assessment (JCA), unless you do not meet the non-medical eligibility requirements such as residency or you have been assessed as being manifestly eligible. The assessor will consider whether your conditions are permanent and if so assign a rating.

Following a JCA, you may be referred for a face-to-face Disability Medical Assessment with a government-contracted doctor. The doctor will review your medical evidence to confirm:

- your diagnosis is supported by the evidence;
- your condition is diagnosed, reasonably treated and stabilised;
- your condition is permanent for the purpose of DSP qualification; and
- the impairment rating assigned by the JCA using the Impairment Tables is supported by the evidence.

They will then provide the assessment to Centrelink to decide if you are eligible for DSP.

What is a manifest impairment?

Some examples of impairments that Centrelink will accept as being manifest are:

- Terminal illness with a life expectancy of less than two years;
- Intellectual disability with IQ of less than 70;
- Category IV HIV/AIDS; and
- Where a person requires nursing home level care.

What are my Appeal Rights?

You can appeal a decision to reject your claim for DSP. You must ask for a review within 13 weeks of receiving the rejection letter if you want to be back paid to the date of your claim. If you ask for a review after 13 weeks you can only be paid from the date you lodged your appeal if you are successful.

For more information see our factsheet – <u>Appealing-Decisions-Centrelink-Final13.07.2016.pdf</u> (wraswa.org.au).

New information supporting the claim can be provided at any stage of the appeals process but will only be considered if it relates to your conditions during the period starting from the date you first lodged your DSP claim and for the next 13 weeks from the date of the claim.

Other Resources

There are a number of resources that are available about DSP.

The Services Australia website has information about Disability Support Pension at: <u>https://www.servicesaustralia.gov.au/individuals/services/centrelink/disability-support-pension</u> *The Guide to Social Security Law* (The Guide) is an interpretation of Social Security Law and is used by Centrelink. It is useful to look at section 3.6.1 DSP - Qualification & Payability in the Guide which can be found the Department of Social Services website at: <u>http://guides.dss.gov.au/guide-social-security-law/3/6/1</u>

Where can I get assistance?

If you have any questions about applying for DSP or appealing you should contact your local Welfare Rights Centre (contact details at: <u>http://www.ejaustralia.org.au/legal-help-centrelink/</u>).

Please note: This information contains general information only and is accurate at 1 April 2023. It does not constitute legal advice. If you need legal advice about social security entitlements, please contact your local Welfare Rights Centre/Advocate. Welfare Rights Centres are community legal centres, which specialise in social security law, administration and policy. They are entirely independent of Centrelink. All assistance is free. Contact Welfare Rights & Advocacy Service on (08) 93281751 or by email at welfare@wraswa.org.au

Medical Report

This template can be used as a guide for you and your doctor to outline the medical details related to your disability. This will generally need to be completed at an appointment, and you should let the practice know at the time of booking that you need the doctor's assistance to complete a Medical Report for a Disability Support Pension application.

Applicant's Details	
Full Name	
Centrelink Ref Number	
Date of Birth	
Address	
Phone Number	
Doctor's Details	
Full Name	
Qualifications	
Medical Practice	
Address	
Phone Number	

Patient Relationship

The applicant has been my patient since	
and has been a patient at this practice since	

Medical Details

- **1.** Does the patient have a medical condition that may significantly reduce their life expectancy?
 - □ No
 - \Box Yes

	Diagnosis:
2.	Is the average life expectancy of a person with this condition shorter than 24 months?

- □ No
- □ Yes
- **3.** Does the patient have one or more medical conditions that have a significant impact on their ability to function?

(e.g. ability to perform daily activities, self-care, endurance, movement/dexterity (walking, bending, sitting, standing, lifting/carrying/handling and manipulating objects), neurological/cognitive function (concentration, attention, decision making, memory, problem solving), behaviour, planning, interpersonal relationships, sensory function (hearing, vision, speaking, smell), digestive, reproductive, continence function, functions of consciousness (involuntary loss of or altered consciousness (e.g. seizures, migraines))

- □ No
- Yes, how many? _____

Condition Information

On the following pages, give details about the conditions that have a significant impact on the patient's ability to function.

List the conditions in order of degree of impact on ability to function, starting with the condition with the most impact.

Condition One

A. Diagnosis: _____

B. Date of Onset (if known): _____

- C. The diagnosis is:
 - □ presumptive

Are further investigations/tests planned to confirm the diagnosis?

- □ Yes
- □ No
- □ confirmed


Date of Diagnosis:	
J -	

Is the diagnosis supported by further specialist opinion?

- □ No
- □ Yes, _____

Are the relevant specialist reports available?

- \Box No
- \Box Yes
 - \square attached
 - $\hfill\square$ will provide on request
- D. Provide details of all **current treatment** for this condition (e.g. hospitalisation, surgery, medication and dosage, counselling, physical therapy, rehabilitation, frequency of treatment)



E. Provide details of **past treatment** for this condition (e.g. hospitalisation, surgery, medication and dosage, counselling, physical therapy, rehabilitation, frequency of treatment) including ceased treatment and the reason it stopped.

F. Have you or another doctor from your practice previously referred this patient to a **specialist/consultant**?

	No, because					
	Yes,					

G. Provide details of any further **scheduled or proposed treatment** with estimates of likely dates of commencement and expected duration and whether it would impact their work capacity.



- H. The patient's compliance with recommended treatment has been:
 - \Box very compliant
 - □ usually compliant
 - □ rarely compliant
 - □ uncertain

Provide details of any issues related to accessing or undertaking suitable (reasonable) treatment, including referrals to specialists and wait times.

I. Describe the patient's current symptoms and impairments. Be specific and include details about severity, frequency and durations.

Note: symptoms are those persisting despite treatment, aids, equipment or assistive technology.



J. Provide details of **underlying causes and contributing factors**, results and dates of investigations/procedures and specialist consultations (e.g. radiology, pathology, RFTs, specialist reports)

- K. Does this impact on the patient's:
 - □ ability to perform daily activities
 - \Box self-care
 - \Box endurance

movement/dexterity (walking, bending, sitting, standing, lifting/carrying/handling and manipulating objects)
neurological/cognitive function (concentration, attention, decision making, memory, problem solving)
behaviour, planning, interpersonal relationships
sensory function (hearing, vision, speaking, smell)
digestive, reproductive, continence function
functions of consciousness (involuntary loss of or altered consciousness (e.g. seizures, migraines))
other:
ails about how this condition and its treatment currently impact on the ient's ability to functions. Be specific.

- L. Impact of this condition on the patient's ability to function is expected to persist for (required for eligibility):
 - □ Less than 3 months
 - □ 3-12 months

- □ 13-24 months
- □ More than 24 months
- M. Within the next 2 years the effect of this condition on the patient's ability to function is expected to:

*For additional conditions that have had a significant impact on the patient's ability to function, go to pages 10 - 15 and copy as many times as necessary to answer the questions for each of the patient's other conditions and attach to the end of this document.

4. Does this patient have any other medical conditions that are generally well managed and that cause minimal or limited impact on their ability to function?

		No	
		Yes,	
5.	ls t	there any other information that you would like to provide?	
		No	
		Yes,	
Sia	nod	d by Doctor: Date:	
Jig	ncu	a by Booton Bate	
Nai	me o	of Doctor:	

<u>Co</u>	Condition :					
A.	Dia	gno	gnosis:			
В.	Dat	te of	Onset (if known):			
C.	The	e dia	gnosis is:			
		pre	sumptive			
		Are	further investigations/tests planned to confirm the diagnosis?			
			Yes			
			No			
		cor	firmed			
		Dat	e of Diagnosis:			
		ls t	ne diagnosis supported by further specialist opinion?			
			No			
			Yes,			
		Are	the relevant specialist reports available?			
			No			
			Yes			
			□ attached			
			will provide on request			

D. Provide details of all **current treatment** for this condition (e.g. hospitalisation, surgery, medication and dosage, counselling, physical therapy, rehabilitation, frequency of treatment)

E. Provide details of **past treatment** for this condition (e.g. hospitalisation, surgery, medication and dosage, counselling, physical therapy, rehabilitation, frequency of treatment) including ceased treatment and the reason it stopped.

F. Have you or another doctor from your practice previously referred this patient to a **specialist/consultant**?

No, because					
Yes,					

G. Provide details of any further **scheduled or proposed treatment** with estimates of likely dates of commencement and expected duration and whether it would impact their work capacity.


H. The patient's compliance with recommended treatment has been:

- □ very compliant
- □ usually compliant
- □ rarely compliant
- □ uncertain

Provide details of any issues related to accessing or undertaking suitable (reasonable) treatment, including referrals to specialists and wait times.

I. Describe the patient's current symptoms and impairments. Be specific and include details about severity, frequency and durations.

Note: symptoms are those persisting despite treatment, aids, equipment or assistive technology.



J. Provide details of **underlying causes and contributing factors**, results and dates of investigations/procedures and specialist consultations (e.g. radiology, pathology, RFTs, specialist reports)



13

- K. Does this impact on the patient's:
 - □ ability to perform daily activities
 - \Box self-care
 - \Box endurance
 - movement/dexterity (walking, bending, sitting, standing, lifting/carrying/handling and manipulating objects)
 - neurological/cognitive function (concentration, attention, decision making, memory, problem solving)
 - □ behaviour, planning, interpersonal relationships
 - □ sensory function (hearing, vision, speaking, smell)
 - □ digestive, reproductive, continence function
 - □ functions of consciousness (involuntary loss of or altered consciousness (e.g. seizures, migraines))
 - □ other: _____

Details about how this condition and its treatment currently impact on the patient's ability to functions. Be specific.

- L. Impact of this condition on the patient's ability to function is expected to persist for (required for eligibility):
 - □ Less than 3 months
 - □ 3-12 months
 - □ 13-24 months
 - □ More than 24 months
- M. Within the next 2 years the effect of this condition on the patient's ability to function is expected to:

Treating Professional Report

This template can be used as a guide for you and your treating professionals to outline the details related to your disability. This will generally need to be completed at an appointment, and you should let the practice know at the time of booking that you need your treating professional's assistance to complete a report for a Disability Support Pension application.

Applicant's Details			
Full Name			
Centrelink Ref Number			
Date of Birth			
Address			
Phone Number			
Treating Professional's Details			
Full Name			
Qualifications			
Practice			
Address			
Phone Number			
Person Relationship			
The applicant has been my	patient/client since		

Medical Details

- 1. Does the person have a medical condition that may significantly reduce their life expectancy?
 - \Box No
 - \Box Yes

	Diagnosis:
2	Is the evene of a new of a new or the this condition showed then 24
Ζ.	Is the average life expectancy of a person with this condition shorter than 24 months?

- □ No
- □ Yes
- **3.** Does the person have one or more medical conditions that have a significant impact on their ability to function?

(e.g. ability to perform daily activities, self-care, endurance, movement/dexterity (walking, bending, sitting, standing, lifting/carrying/handling and manipulating objects), neurological/cognitive function (concentration, attention, decision making, memory, problem solving), behaviour, planning, interpersonal relationships, sensory function (hearing, vision, speaking, smell), digestive, reproductive, continence function, functions of consciousness (involuntary loss of or altered consciousness (e.g. seizures, migraines))

- □ No
- Yes, how many? _____

Condition Information

On the following pages, give details about the conditions that have a significant impact on the person's ability to function.

List the conditions in order of degree of impact on ability to function, starting with the condition with the most impact.

Condition One

A. Diagnosis: _____

B. Date of Onset (if known): _____

- C. The diagnosis is:
 - □ presumptive

Are further investigations/tests planned to confirm the diagnosis?

- □ Yes
- □ No
- □ confirmed


Date of Diagnosis:	
--------------------	--

Is the diagnosis supported by medical and or further specialist opinion?

- □ No
- □ Yes, _____

Are the relevant medical/specialist reports available?

- \square No
- \Box Yes
 - \square attached
 - $\hfill\square$ will provide on request
- D. Provide details of all **current treatment** for this condition (e.g. hospitalisation, surgery, medication and dosage, counselling, physical therapy, rehabilitation, frequency of treatment)



E. Provide details of **past treatment** for this condition (e.g. hospitalisation, surgery, medication and dosage, counselling, physical therapy, rehabilitation, frequency of treatment) including ceased treatment and the reason it stopped.

	ve you previous			nsultant	?
	ve you previous No, because _			nsultant	?
Ha [,]				nsultant	?
				nsultant	?
				nsultant	?
				nsultant	?
	No, because	 	 	nsultant	?
		 	 	nsultant	?
	No, because	 	 	nsultant	?
	No, because	 	 	nsultant	?
	No, because	 	 	nsultant	?
	No, because	 	 	nsultant	?

G. Provide details of any further **scheduled or proposed treatment** with estimates of likely dates of commencement and expected duration and whether it would impact their work capacity.



- H. The person's compliance with recommended treatment has been:
 - \Box very compliant
 - □ usually compliant
 - □ rarely compliant
 - □ uncertain

Provide details of any issues related to accessing or undertaking suitable (reasonable) treatment, including referrals to specialists and wait times.

I. Describe the person's current symptoms and impairments. Be specific and include details about severity, frequency and durations.

Note: symptoms are those persisting despite treatment, aids, equipment or assistive technology.



J. Provide details of **underlying causes and contributing factors**, results and dates of investigations/procedures and specialist consultations (e.g. radiology, pathology, RFTs, specialist reports)

- K. Does this impact on the person's:
 - □ ability to perform daily activities
 - \Box self-care
 - \square endurance

movement/dexterity (walking, bending, sitting, standing, lifting/carrying/handling and manipulating objects)
neurological/cognitive function (concentration, attention, decision making, memory, problem solving)
behaviour, planning, interpersonal relationships
sensory function (hearing, vision, speaking, smell)
digestive, reproductive, continence function
functions of consciousness (involuntary loss of or altered consciousness (e.g. seizures, migraines))
other:
ails about how this condition and its treatment currently impact on the son's ability to functions. Be specific.

- L. Impact of this condition on the person's ability to function is expected to persist for (required for eligibility):
 - □ Less than 3 months
 - □ 3-12 months

- □ 13-24 months
- □ More than 24 months
- M. Within the next 2 years the effect of this condition on the person's ability to function is expected to:

*For additional conditions that have had a significant impact on the personability to function, go to pages 10 - 15 and copy as many times as necessary to answer the questions for each of the other conditions and attach to the end of this document. **4.** Does this person have any other conditions that are generally well managed and that cause minimal or limited impact on their ability to function?

		No
		Yes,
5.	ls t	here any other information that you would like to provide?
		No
		Yes,
		~
Sig	ned	by Treating Professional:
Dat	te:	
Na	me o	of Treating Professional:

<u>Cor</u>	nditi	on	<u>:</u>
A.	Dia	gno	sis:
B.	Dat	te of	⁻ Onset (if known):
C.	The	e dia	ignosis is:
		sumptive	
		Are	e further investigations/tests planned to confirm the diagnosis?
			Yes
			No
		cor	nfirmed
			te of Diagnosis:
		Dai	e of Diagnosis
		ls t	he diagnosis supported by medical and or further specialist opinion?
			No
			Yes,
		Are	the relevant medical/specialist reports available?
			No
			Yes

- □ attached
- $\hfill\square$ will provide on request

D. Provide details of all **current treatment** for this condition (e.g. hospitalisation, surgery, medication and dosage, counselling, physical therapy, rehabilitation, frequency of treatment)



E. Provide details of **past treatment** for this condition (e.g. hospitalisation, surgery, medication and dosage, counselling, physical therapy, rehabilitation, frequency of treatment) including ceased treatment and the reason it stopped.

- F. Have you previously referred this person to a specialist/consultant?
 - No, because ______

		Yes,
G.	of l	ovide details of any further scheduled or proposed treatment with estimates ikely dates of commencement and expected duration and whether it would bact their work capacity.

H. The person's compliance with recommended treatment has been:

- □ very compliant
- □ usually compliant
- □ rarely compliant
- □ uncertain

Provide details of any issues related to accessing or undertaking suitable (reasonable) treatment, including referrals to specialists and wait times.

- I. Describe the person's current symptoms and impairments. Be specific and include details about severity, frequency and durations.

Note: symptoms are those persisting despite treatment, aids, equipment or assistive technology.

J. Provide details of **underlying causes and contributing factors**, results and dates of investigations/procedures and specialist consultations (e.g. radiology, pathology, RFTs, specialist reports)

- K. Does this impact on the person's:
 - □ ability to perform daily activities
 - \Box self-care
 - □ endurance
 - movement/dexterity (walking, bending, sitting, standing, lifting/carrying/handling and manipulating objects)
 - neurological/cognitive function (concentration, attention, decision making, memory, problem solving)
 - □ behaviour, planning, interpersonal relationships
 - □ sensory function (hearing, vision, speaking, smell)
 - □ digestive, reproductive, continence function
 - functions of consciousness (involuntary loss of or altered consciousness (e.g. seizures, migraines))
 - other: _____

Details about how this condition and its treatment currently impact on the person's ability to functions. Be specific.

- L. Impact of this condition on the person's ability to function is expected to persist for (required for eligibility):
 - □ Less than 3 months
 - □ 3-12 months
 - □ 13-24 months
 - □ More than 24 months
- M. Within the next 2 years the effect of this condition on the person's ability to function is expected to:



Disability Impact Statement

This template can be used as a guide for you to explain the impact of your disability on your day-to-day life. This is <u>not</u> a compulsory document for your DSP claim, however it can be used to assist you in doctor's appointments for evidence and for Job Capacity Assessments (JCA) and/or Disability Medical Assessments.

Daily Routine

This is about what a normal day looks like for you, from getting out of bed, washing and dressing yourself, preparing, cooking and eating meals, sleep patterns, etc.



Daily Activities

This is about your personal activities in addition to your daily routine. Examples may include getting to and from places, going shopping, using a pen or pencil, reading, watching television, etc.

Home

This is about your household tasks. Examples may include cleaning and tidying, doing laundry, washing and ironing, maintaining your garden and/or any other part or your daily household routine or requirements.




Health and Wellbeing

This is about how you manage daily health activities. Examples may include going for a walk, making telephone calls, verbal or non-verbal communication, making and attending appointments, how frequently you are able to leave your home and/or any other part of how you manage your daily health activities.

Social and Community Participation

This is about taking part in community participation activities. Examples may include attending school, social activities, club and organisation meetings, classes, using a computer and/or computer keyboard and/or any other type of social or community-based activity you do or would like to do.



Relationships

This is about maintaining relationships. Examples can be seeing friend or family members, going to friend or family events, meeting new people and/or any other aspect of how you do or would like to maintain relationships.

(*Add extra pages to this document if needed.)

Name: _____ C

Signed: _____ Date: _____